
IDENTIFY ENGAGE CREATE 2024 Foreign Bank Tracker MinterEllison-



### Introduction



**John Elias** Lead Partner, Foreign Bank Tracker



**Amela McPherson** Lead Partner, Foreign Bank Tracker

# Welcome to the 2024 Foreign Bank Tracker (FBT)

This is the ninth year in which we have produced this report, which reveals capital flow trends into Australia via foreign banks, and market analysis of the results.

In 2023, interest rate risks were realised, with rapid and significant cumulative increases in rates across developed markets. Large global banks generally benefited from investors moving deposits to stronger institutions. However, this did not apply to all institutions, and the regulator-brokered acquisition of Credit Suisse by UBS, was one of the notable events in banking in 2023. The impact of this merger, and associated impact of the preceding US regional bank failures (including Silicon Valley Bank), is visible in our analysis of Australian banking statistics, with UBS under both its UBS and Credit Suisse licences shrinking their Australian balance sheets.

Some well-known US money-centre banks, including JPMorgan Chase, Citi and State Street also significantly shrunk their Australian balance sheets for the second year in a row.

To produce the FBT, we drew on the Australian Prudential Regulation Authority (APRA) monthly banking statistics, focusing on the reporting of banks' total resident assets. The report continues to reveal interesting patterns of capital investing into Australia. Indeed, while this latest edition shows a continued expansion of foreign banks in our domestic marketplace in aggregate, there are some notable pullbacks at individual bank, country, and region levels. Of the 29 Globally Systemically Important Financial Institutions (G-SIFIs) identified by the Financial Stability Board (FSB) in its updated November 2023 list, 23 currently operate in Australia and appear in APRA's dataset.

Of the six G-SIFIs that do not appear in APRA's dataset:

- There are two additional broker-dealers (Morgan Stanley, Goldman Sachs) considered by the FSB to be G-SIFIs, which operate in Australia, but do not appear in APRA's banking statistics, plus another broker-dealer, Toronto Dominion, which wound down its Australian banking operations in 2010. Goldman Sachs is reportedly considering applying for an Australian banking licence.
- Groupe BPCE operates in Australia through its Natixis CIB and has been heavily involved in arranging financing for renewable energy.
- Wells Fargo has representative offices in Sydney and Melbourne, and the Australian Financial Review noted it was liquidating its local inventory finance business in November 2023.

 Santander is the only G-SIFI that does not operate in Australia, having closed in 2016 the branch it opened in Australia in 2012.

In addition to the G-SIFIs operating in Australia, there are another 30 foreign banks operating in Australia appearing in APRA's dataset.

Perhaps reflecting the volatile market conditions, in APRA's data there were no new foreign bank entrants in 2023, while following its takeover by UBS, Credit Suisse counts as the only foreign bank exiting from the Australian market in 2023, although it still operates as a separate licence in Australia.





### **Overview of the findings**

#### Asian banks

Asian-based foreign banks exhibited the strongest growth in aggregate in 2023, growing at 6.6%. Perhaps reflecting the tighter monetary environment, this growth was significantly slower than the 18.7% growth achieved a year earlier. The proportion of foreign bank assets held by Asian-based foreign banks increased by a further percentage point during the year, lifting to 36% of all foreign bank assets.

The Australian resident assets of Chinese banks surpassed Japanese banks for the first time in 2023. China-based foreign banks grew resident assets by 15.6%, in contrast to Japan-based foreign banks which shrunk their assets by 2.8%. Chinese banks now also have a much larger distribution footprint in Australia, compared to Japanese banks. South Korea had both the fastest growing Asian-based bank, NongHyup Bank, and the Asian-based bank which contracted the most, Woori Bank. NongHyup Bank's strong growth benefited from its establishment in Australia a year earlier (providing a small base). It also had a branch appear in APRA's ADI Points of Presence for the first time last year.

#### North American banks

There was a double digit pullback in resident assets by four North American banks in 2023, including Citi, JPMorgan Chase, and State Street.

North American-based foreign banks now represent just 18% of foreign bank assets, the lowest proportion since 2009 in the aftermath of the global financial crisis.

JPMorgan Chase contracted its Australian assets the most of any North American bank, reducing its resident assets by A\$10.5bn.

#### **European banks**

European banks continue to be the largest foreign banks in Australia, with the three biggest foreign banks (ING, HSBC and Rabobank) all being European and all having domestic retail franchises. Australia continues to represent a high quality market for diversification – not too large to consume too much capital, and distanced enough from Europe to benefit from a less than perfectly correlated economic cycle.

There was strong growth by smaller UK banks, with Wise Australia, Barclays Bank and Standard Chartered ranking second, third and fourth respectively by highest growth rate for all foreign banks, perhaps aided by the new Australia-UK free trade agreement finally coming into force on 31 May 2023.

UBS's acquisition of Credit Suisse saw a reduction in the group's balance sheet, with contraction evident in both the UBS and Credit Suisse licences – unsurprisingly, Credit Suisse was the Europe-based foreign bank which saw the largest contraction in assets in 2023.



## Summary

Perhaps reflecting the volatile market conditions, there were no new foreign bank entrants in 2023. Following its takeover by UBS, Credit Suisse counts as the only foreign bank exiting from the Australian market in 2023. However, it still operates under a separate licence in Australia.

Countries which saw their banks' aggregate exposures contract in Australia included the US and Canada, as well as Japan, Switzerland, Germany, and Italy. All other foreign countries with banks operating in Australia experienced growth.

### The global picture

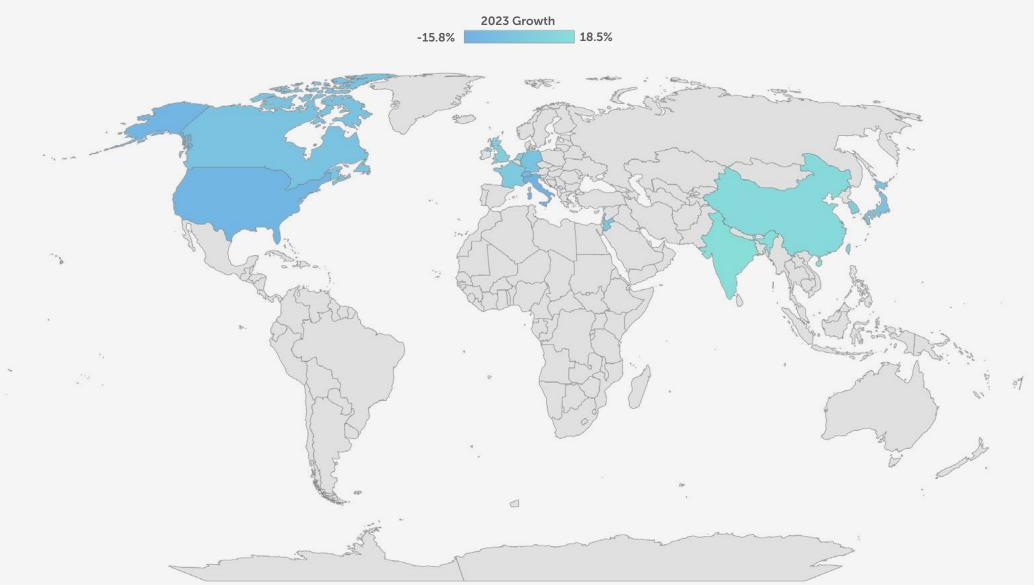
Only the Netherlands saw its banks accelerate their growth in Australia during 2023.

Countries which saw their banks contract in Australia included the US and Canada, as well as Japan, Switzerland, Germany, and Italy.

Slowing growth was most common, with countries in this basket including China, South Korea, Singapore, India, Taiwan, the UK, France, Jordan, and Lebanon.

Country	2022 growth	2023 growth	YoY % points change	Description	FY23 Total resident assets A\$M
Asia	18.7%	6.6%	-12.1%	Slowing growth	248,701
China	17.1%	15.6%	-1.5%	Slowing growth	89,425
India	17.8%	5.0%	-12.8%	Slowing growth	3,089
Japan	19.0%	-2.8%	-21.7%	Contraction	86,368
South Korea	13.0%	5.6%	-7.3%	Slowing growth	2,396
Singapore	24.7%	9.0%	-15.7%	Slowing growth	49,991
Taiwan	10.6%	9.4%	-1.2%	Slowing growth	17,433
Europe (inc. Middle East)	7.3%	5.2%	-2.1%	Slowing growth	319,351
France	11.6%	2.9%	-8.7%	Slowing growth	26,718
Germany	13.1%	-2.0%	-15.2%	Contraction	11,289
Italy	50.0%	-15.8%	-65.8%	Contraction	1,975
Jordan	1.6%	1.0%	-0.7%	Slowing growth	1,308
Lebanon	7.7%	5.4%	-2.3%	Slowing growth	3,715
Netherlands	5.7%	7.4%	1.6%	Acceleration	161,735
Switzerland	-19.4%	-8.7%	10.6%	Contraction	17,286
UK	15.4%	6.9%	-8.6%	Slowing growth	95,324
North America	-9.6%	-10.3%	-0.7%	Contraction	123,643
Canada	27.7%	-2.3%	-30.0%	Contraction	30,144
US	-16.6%	-12.6%	4.0%	Contraction	93,499
Total	8.3%	1.3%	-7.0%	Slowing growth	691,695

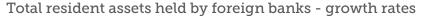
### The global picture

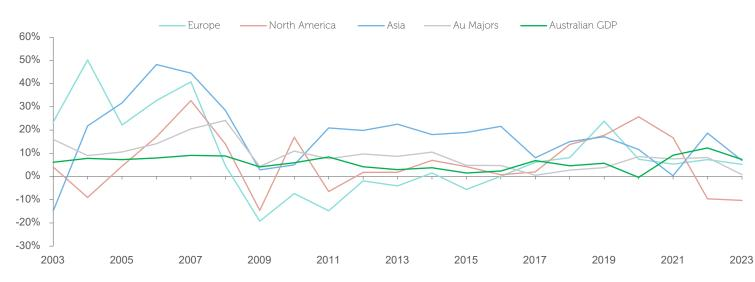


#### Growth rates by country for foreign banks in Australia in 2023



#### Total resident assets held by foreign banks in Australia - growth rates

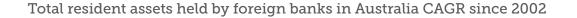


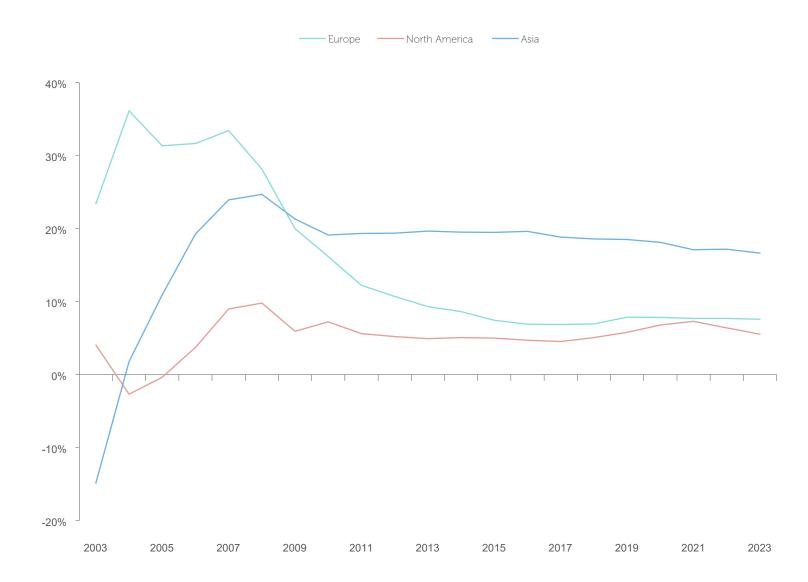




North America has now seen two consecutive years of contraction, while other regions have maintained their growth. This is not unprecedented, with Europe shrinking for five consecutive years after the Global Financial Crisis (GFC).

European-based and Asian-based banks grew in Australia broadly in line with Australian GDP in 2023, and materially faster than the Australian major banks, or North American-based banks.

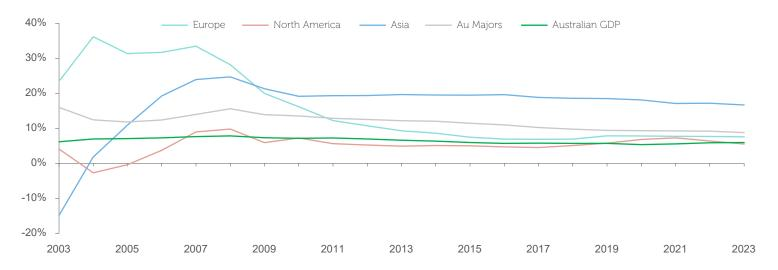




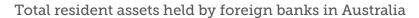


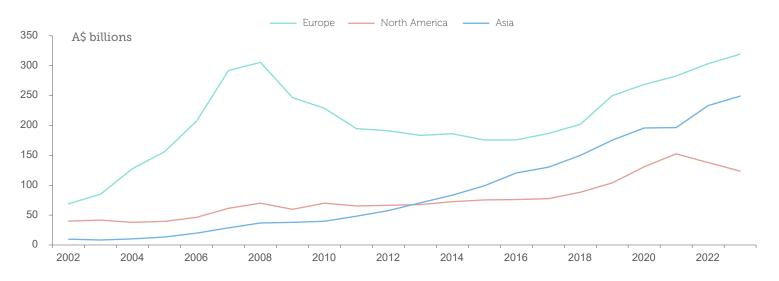
Since the GFC, Asian-based banks have been the fastest growing on a compound average basis, even if this growth rate has slowed a little in recent years.

North American banks have consistently been the slowest growing on an compound average basis, and their recent contraction has seen this growth rate drop further below that of European banks.



Total resident assets held by selected groups of banks - CAGR since 2022





When compared to the growth rate of the Australian economy measured via GDP, or the growth rates of the major Australian banks:

Asian-based banks continue to grow at a much stronger rate than the Australian majors and the Australian economy.

The growth rates of European and North American-based banks have converged in recent years and grown broadly in line with each other.

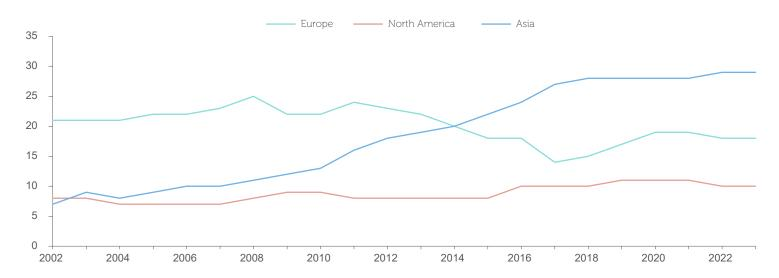
In aggregate, European and Asianbased banks grew by A\$15.9bn in 2023, expanding the gap of total resident assets to North American-based banks, which declined by A\$14.2bn.

### Foreign bank resident assets



Total resident assets held by foreign banks in Australia

Number of institutions operating in Australia by selected groups of banks

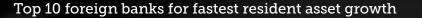


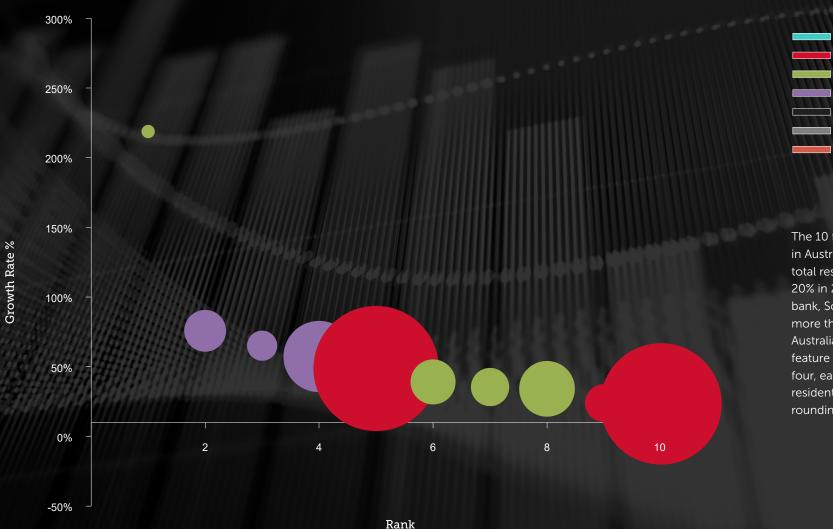


Over the past two decades, Asian banks have gone from having a very small presence to becoming a major force in Australia, surpassing North American banks in 2013 and given their sustained higher growth rates over many years, they are approaching the size of Europe-based banks.

Asia now has more institutions operating in Australia than Europe and North America combined.

### Resident asset growth in 2023 – Top 10 foreign banks

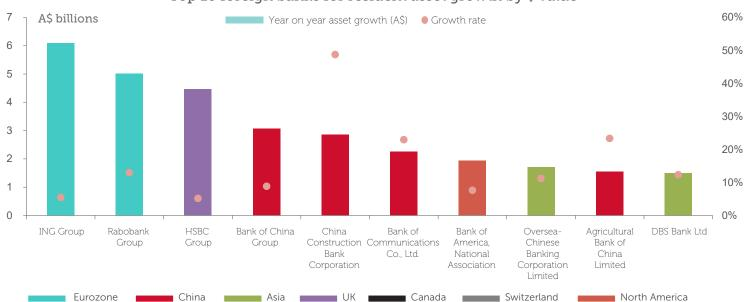






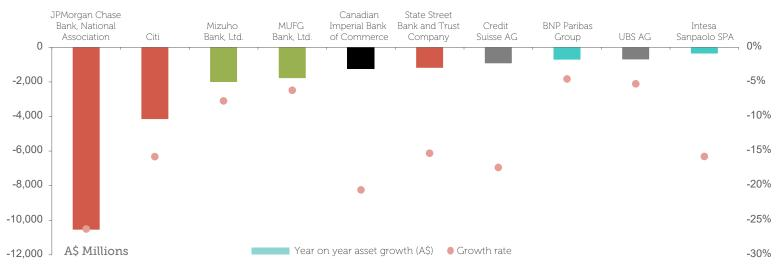
Eurozone

The 10 fastest growing foreign banks in Australia all grew their holdings of total resident assets by more than 20% in 2023, with the fastest growing bank, South Korea's NongHyup Bank more than tripling its resident assets in Australia (off a low base). UK banks then feature prominently in positions two to four, each posting over 50% growth in resident assets, with Asian banks then rounding out the top 10.



#### Top 10 foreign banks for resident asset growth by \$ value





The largest growth achieved by foreign banks in 2023 was led by Dutch banks with sizeable Australian subsidiaries, followed by HSBC, again with a significant Australian subsidiary. The four Chinese mega-banks also feature in the top 10, alongside two of the three major Singaporean banks, and Bank of America. Between these top 10, they added A\$30bn in resident assets, achieving growth rates of between 5% (ING and HSBC) and 49% (China Construction Bank).

There were large pullbacks in resident assets from North American, Japanese and Swiss banks. JPMorgan Chase itself contracted resident assets by A\$10.6bn, followed by Citi contracting by A\$4.2bn. Two of the three Japanese mega banks operating in Australia resident assets, by around A\$2bn each. Following the regulator-brokered merger of UBS and Credit Suisse (yet to consolidate their Australian banking licences) each also contracted their Australian resident assets, a combined contraction of A\$1.7bn.



Top 10 foreign banks for resident assets by \$ value

The top four foreign banks in Australia have domestic banking subsidiaries, while the other banks in the top 10have achieved their size as branches. Rabobank is the only foreign bank in the top 10 by assets which is not a G-SIFI. Citi's rapid downsizing over the past few years (including its divestment of its retail banking operations to National Australia Bank) has seen it fall from the third largest foreign bank in Australia in 2021 to the tenth largest in 2023.



## Key findings: **Europe >**

ONE MAY

23.4

Figueroa

1.1.1

### Europe

As a region, Europe (including the UK and Middle East) delivered respectable year-on-year growth of 5.2%, down slightly from 7.3% in 2022.

European banks continue to hold 46% of all foreign-held resident assets, and 8% of total resident assets, including those held by Australian banks.

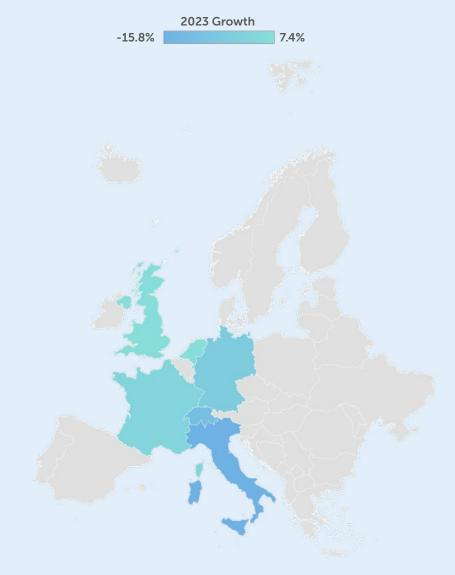
European banks increased their Australian resident assets by A\$15.9bn in 2023. With the regulator-brokered merger of UBS and Credit Suisse in 2023, there are now 14 European bank groups operating in Australia. Several banks, including ING, Rabo, HSBC, and UBS operate under multiple licences, resulting in 18 banking licences issued to European banks.

There was a considerable difference in growth rates between banks with sizeable domestic retail subsidiaries, including those from the Netherlands (ING and Rabo) and the UK (HSBC), which delivered better than mid-single digit growth (also achieving the largest growth by dollar value of resident assets) and the growth by banks from other European countries.

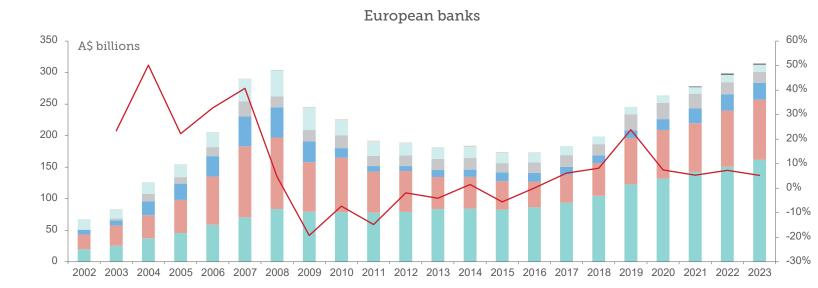
While there are not any Austrian banks in Australia, the German speaking DACH region (of both Germany and Switzerland), along with Italy, contracted assets in Australia, while there was modest growth elsewhere.

The fastest growing banks in the region were all from the UK, with Wise Australia, Barclays Bank and Standard Chartered achieving the highest growth rates, all exceeding 50%. In contrast, Intesa Sanpaolo S.p.A. Credit Suisse, UBS, Deutsche Bank and BNP Paribas all contracted.

#### 2023 growth rates by country for European banks in Australia



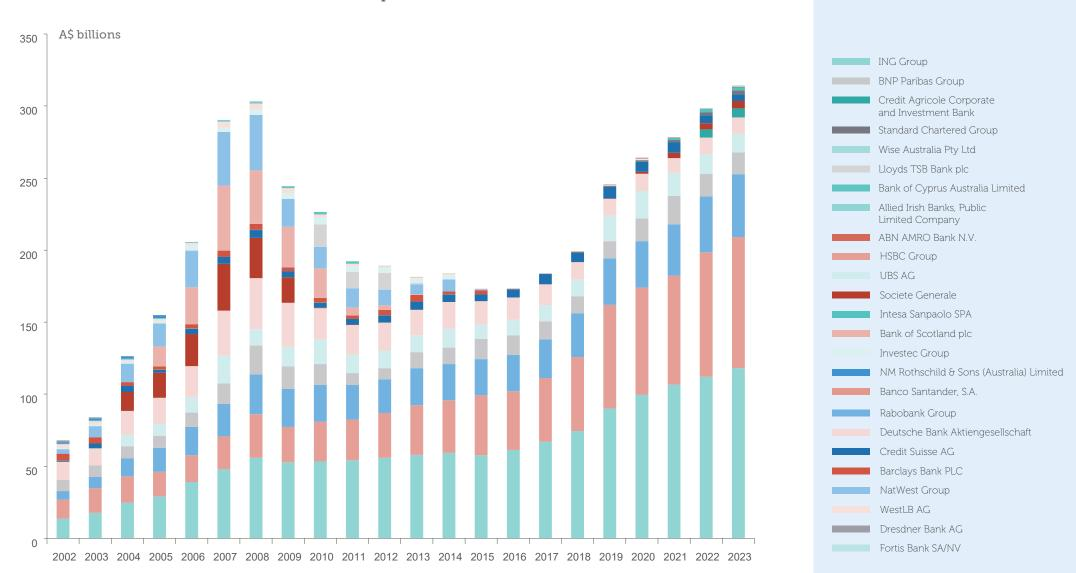
### European banks: Total resident asset value and growth







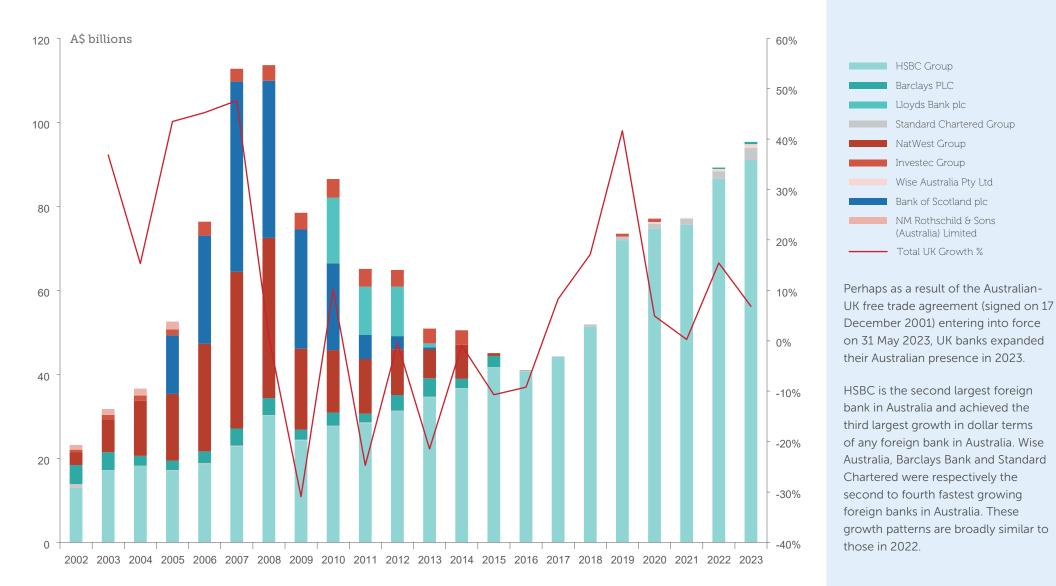
#### European banks: Total resident asset value and growth



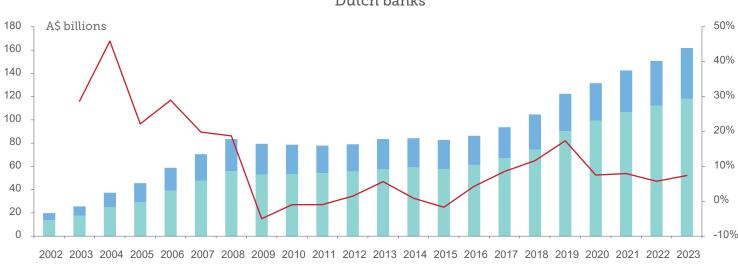
European banks

### UK banks

UK banks



### **Netherlands and France**

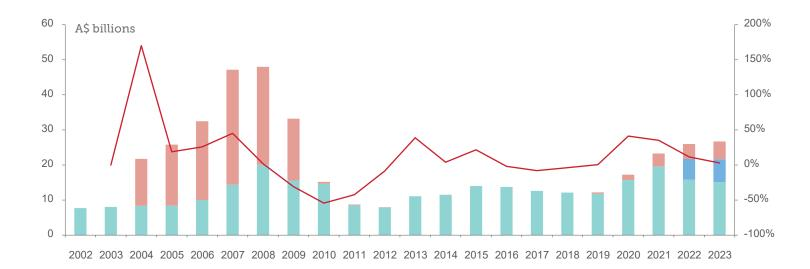


Dutch banks



The Dutch banks currently operating in Australia are two of the three largest foreign banks. Both ING and Rabobank delivered better than mid-single digit growth rates, each increasing resident assets more than any other foreign banks.







In aggregate, French banks eked out modest growth in 2023, with growth by Societe Generale and Credit Agricole offsetting the contraction by BNP Paribas.

### DACH region (Switzerland and Germany)

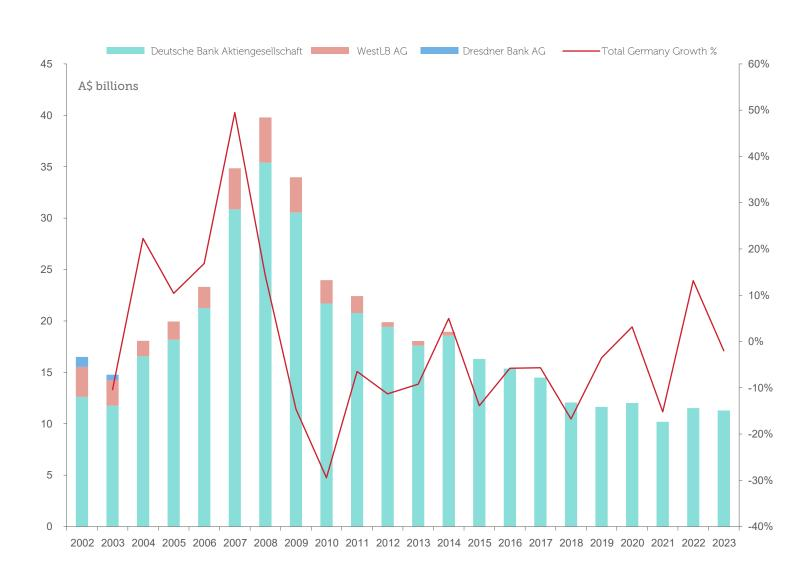


#### Swiss banks



The Swiss presence in Australia, measured by resident assets, has been declining since 2020.

In 2023, the Swiss regulator-brokered acquisition of Credit Suisse occured. As such, this is the last year that Credit Suisse will be disclosed as a separate entity.



#### German banks



Deutsche Bank contracted slightly in 2023, being the only German bank still operating in Australia.

### Middle East

Growth rates by country for Middle Eastern banks in Australia in 2023 2023 Growth 5.4% 1.0%



Middle Eastern banks

Middle Eastern banks continue to grow steadily in Australia.

## Key findings: **Asia >**

\*\*\*\*

UNI

4.1

DHC

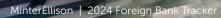
10

0

HondaJet

9= 1.599

A SAME



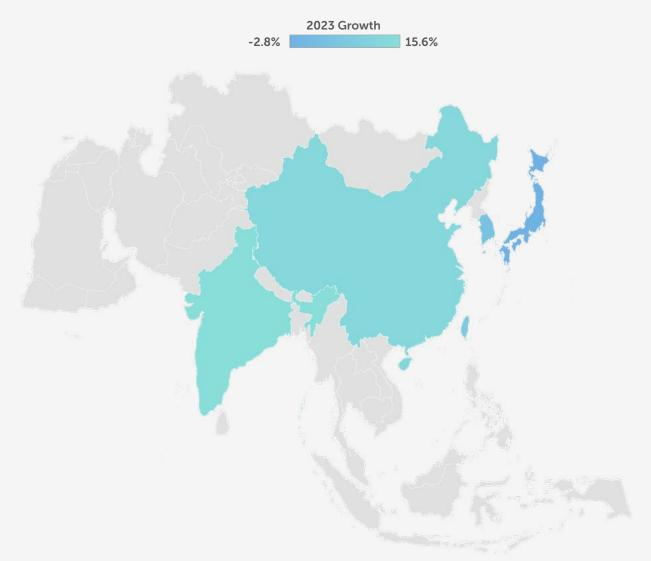
The relationship with Asian banks is clearly based around trade, with North Asian banks dominating the lansdcape.

Banks from China have now surpassed banks from Japan in size of total resident assets, with banks from the third largest Asian country, Singapore, a way behind.

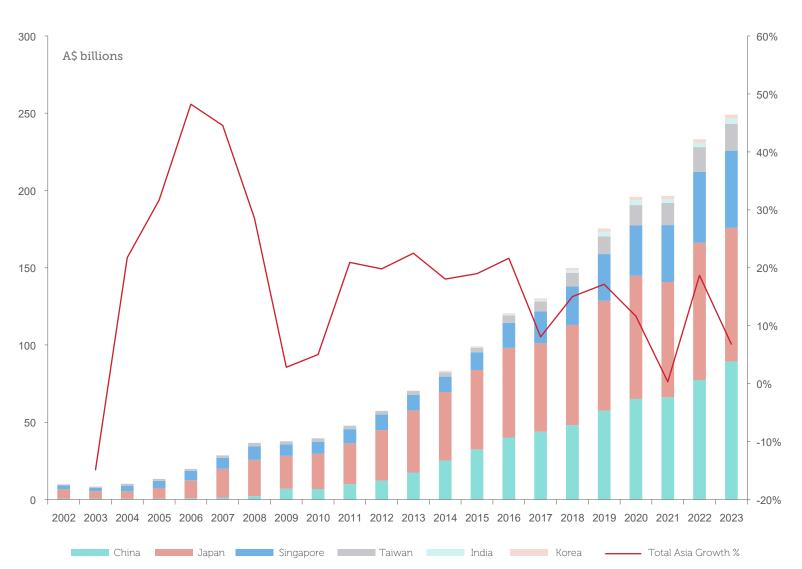
There were 29 banking licences held by Asian banking organisations operating in Australia, unchanged since 2022.

Six of the top 10 banks which achieved the largest dollar value growth in resident assets came from Asia, and seven of the 10 fastest growing banks came from Asia.

#### Growth rates by country for Asian banks in Australia in 2023

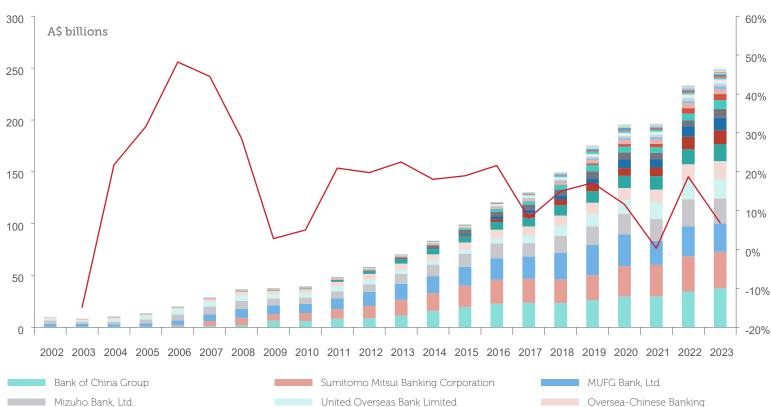


### Asian banks: Total resident asset value and growth



Asian banks





DBS Bank Ltd

Agricultural Bank of China Limited

Taishin International Bank Co., Ltd

E.SUN Commercial Bank, Ltd.

Hua Nan Commercial Bank, Ltd.

Union Bank of India

Total Asia Growth %

Bank of Taiwan





At an individual bank level, Bank of China now surpasses SMBC and MUFG Bank as the largest Asian banking group operating in Australia (by resident assets).

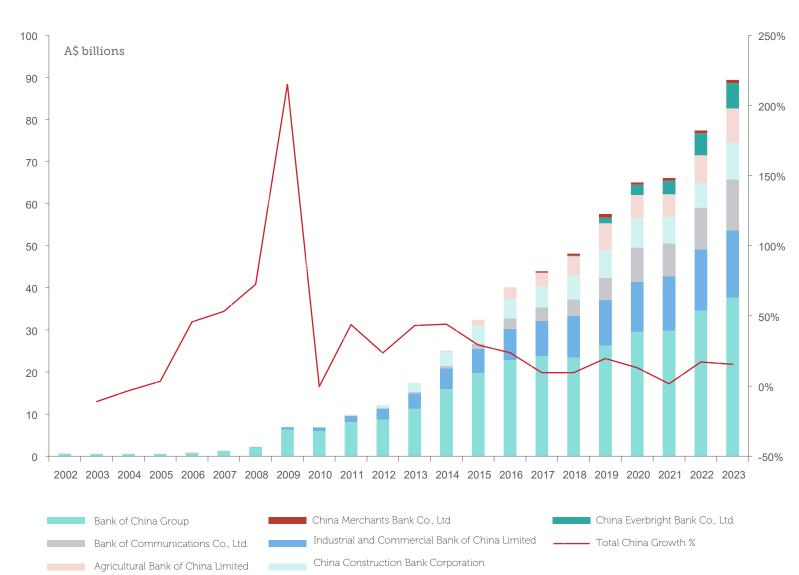
Banks from China, Japan and Singapore – make up the top 12 Asian banks operating in Australia by resident assets.

The fastest growing Asian bank is also the smallest - NongHyup Bank from South Korea, which only started lending in Australia in 2022.



### Asian banks

### Mainlaind China



#### Chinese banks



Chinese banks grew resident assets by 15.6% in 2023, down from the 17.1% growth delivered in 2022. Chinese banks how hold A\$89bn of Australian assets.

In total, there are seven Chinese banks operating in the Australian market, including six with over A\$5bn in resident assets and three with over A\$10bn resident assets. Bank of China remains the largest Chinese bank by Australian resident assets, holding A\$37.6bn in resident assets, although it was the slowest growing Chinese bank in Australia. The fastest growing Chinese bank in Australia was the China Construction Bank, increasing its book by almost 50%.

#### MinterEllison | 2024 Foreign Bank Tracker

### Taiwan

20 80% A\$ billions 18 70% 16 60% 14 50% 12 40% 10 30% 8 20% 6 10% 0% 4 2 -10% 0 -20% 2002 2003 2004 2005 2006 2007 2008 2009 2010 2011 2012 2013 2014 2015 2016 2017 2018 2019 2020 2021 2022 2023 Mega International Commercial Bank Co., Ltd. Taiwan Business Bank First Commercial Bank

#### Taiwanese banks

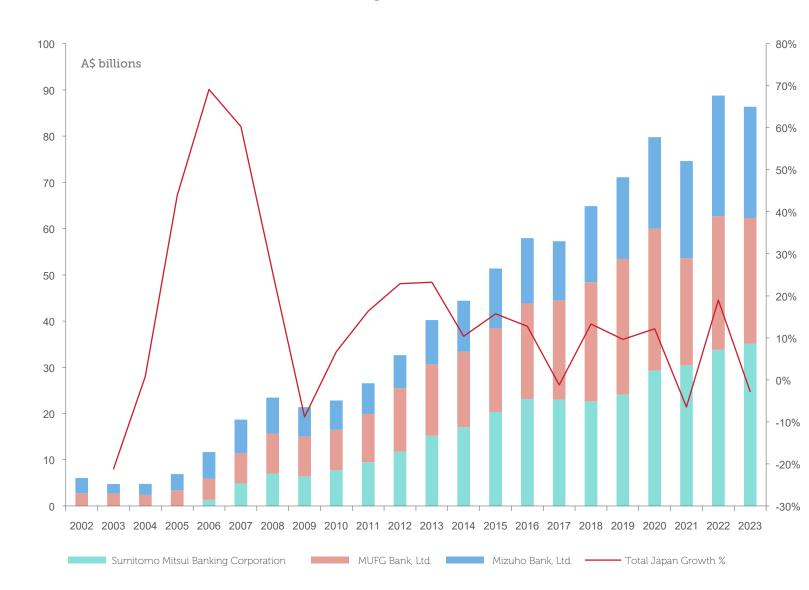


Taiwanese banks hold over A\$17bn in Australian resident assets. Hua Nan Commercial Bank was the fastest growing Taiwanese bank in 2023, increasing resident assets by more than a third.

Mega International Commercial Bank remains the largest Taiwanese bank in Australia by some margin, however its assets last year were relatively static, increasing by 0.8% or A\$33m.



### Japan



Japanese banks



The three Japanese banks held A\$86bn in Australian resident assets at the end of 2023. In aggregate, they contracted in Australia in 2023, with only Sumitomo Mitsui Banking Corporation (SMBC) posting growth in resident assets, growing by 4.1% to A\$35bn, while MUFG Bank and Mizuho Bank both contracted. All three Japanese banks remain in the top 10 foreign banks in Australia by resident assets, with SMBC ranking fifth and MUFG Bank and Mizuho Bank ranking eighth and ninth, respectively. All three are G-SIFIs. Japanese banks have long held a funding advantage, aided by the very low interest rates that exist in Japan. With the Japanese economy now returning to growth after decades of malaise, and inflation picking up to the Bank of Japan's 2% target, the Bank of Japan no longer pursuing negative interest rates in March 2024, there may be further interest rate hike(s) by the end of 2024. In the short term, we do not see this negatively impacting the Japanese banks' presence and impact in the Australian market.

MUFG Bank's presence in Australia is enhanced by its sister Trust Bank (Mitsubishi UFJ Trust and Banking Corporation) which owns First Sentier Investors, one of Australia's largest fund managers, which it acquired from the Commonwealth Bank of Australia in 2019. Mitsubishi UFJ Trust and Banking Corporation also entered into a scheme of arrangement with Link Group in December 2023 to acquire all of Link Group, thereby becoming a major administrator for Australian Superannuation schemes and a major share registrar for Australian companies. If approved by Link shareholders, the scheme of arrangement is expected to be implemented in June 2024. Both of these transactions reflect the high regard that Japanese financial institutions hold for the Australian financial services sector and we can expect to see further investments in this regard given Australia's AAA credit rating.

Interestingly, all three Japanese megabanks also now have either strategic holdings in, or have acquired, investment banks with sizeable Australian operations. MUFG Group has a substantial strategic shareholding in and strategic alliance with Morgan Stanley, made during the GFC, which is a major bulge bracket investment bank and brokerdealer in Australia. SMBC similarly has a strategic shareholding in the investment bank Jefferies, which has been aggressive in its expansion in Australia in recent years. Most recently, Mizuho acquired the investment bank Greenhill in December 2023, which also has notable Australian operations.



### Korea



#### Korean banks



The four South Korean banks hold A\$2.4bn of Australian resident assets and in aggregate, grew by 5.6% in 2023.

No South Korean bank holds more than A\$1bn in resident assets. The smallest, NongHyup Bank, was the fastest growing, more than tripling in size in 2023.

### Singapore

80% 60 AS billions 70% 50 60% 50% 40 40% 30% 30 20% 10% 20 0% -10% 10 -20% -30% 2002 2003 2004 2005 2006 2007 2008 2009 2010 2011 2012 2013 2014 2015 2016 2017 2018 2019 2020 2021 2022 2023 United Overseas Oversea-Chinese Banking DBS Bank Ltd Total Singapore Growth %

Singaporean banks

The "big three" Singaporean banking groups present in Australia continue to grow steadily, with Oversea-Chinese Banking Corporation (OCBC) and DBS Bank delivering low double-digit growth, while United Overseas Bank (UOB) achieved 5% growth. In aggregate, Singaporean banks had A\$50bn in Australian resident assets at the end of 2023.

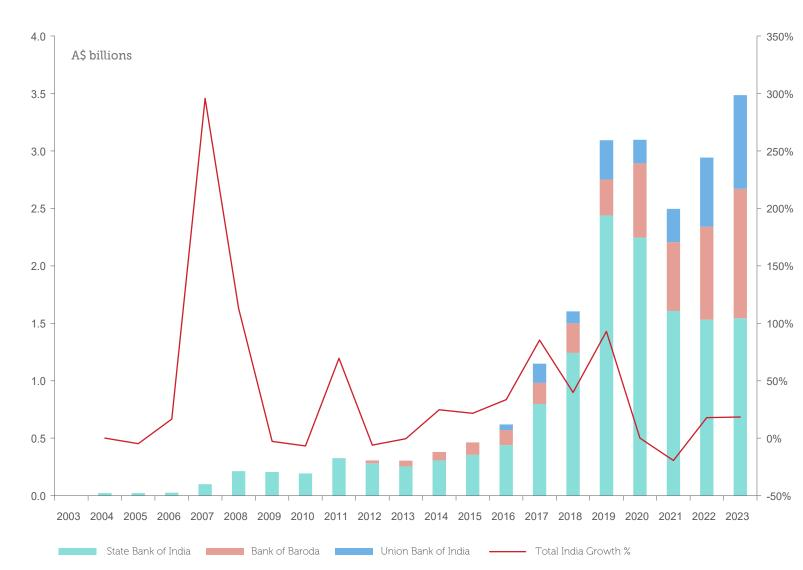
In 2023, <u>Singaporean investors</u> continued to demonstrate interest in <u>Australian assets</u>, particularly in the real estate sector, due to a combination of steep taxes on second homes in Singapore and a strong Singapore dollar. We anticipate that the ongoing presence of Singaporean entities in Australia will continue to contribute to the growth of resident assets held by Singaporean banks in Australia.

While overall growth was still strong, we saw a slight decrease in the rate of growth as 2023 progressed. This pattern is consistent with the amount of local lending provided by the Singaporean commercial banks to Singapore residents during 2023, which also peaked in January and February, and therefore may be more indicative of the overall policy and attitude to lending of the Singaporean commercial banks, rather than factors specific to Australia.

Bank Limited

Corporation Limited

### India



Indian banks



Indian banks declined overall in Australia in 2023 due to a reduction in resident assets by Union Bank of India and State Bank of India. Meanwhile, the Bank of Baroda increased its resident assets by over a third.

## Key findings: North America >

V IIII IIIII

111

TT

STOP:

DESCRIPTION OF TAXABLE PARTY OF TAXABLE

AND DESCRIPTION OF

non unannannan

 -

TRADUCTOR DESCRIPTION OF TAXABLE PARTY O

IN RECEIPTION OF THE OWNER OF THE

PASSENGE

### North America

There are 10 banks from North America currently holding resident assets in Australia – seven from the US and three from Canada, unchanged from last year.

There was a reduction in aggregate resident assets held by North American institutions in 2023 – for the second year in a row, with both US and Canadian banks decreasing. This pull back has resulted in some rapid shifts in market rankings:

- Citi, which was the largest bank from North America two years ago, is now the third largest.
- Bank of America has become the second largest North American bank in Australia, with just A\$2.2bn separating it from JPMorgan Chase.

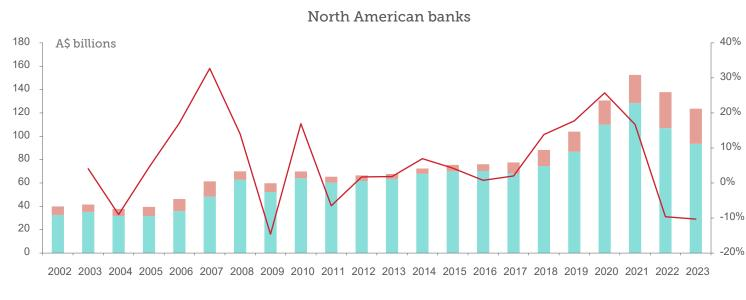
In contrast to North American countries being some of Australia's strongest strategic allies, and significant trade and investment partners, North America as a region has the smallest total of resident assets held by foreign banks, with Asian banks having over twice as many resident assets and European banks almost triple.




#### Growth rates by country for North American banks in Australia in 2023

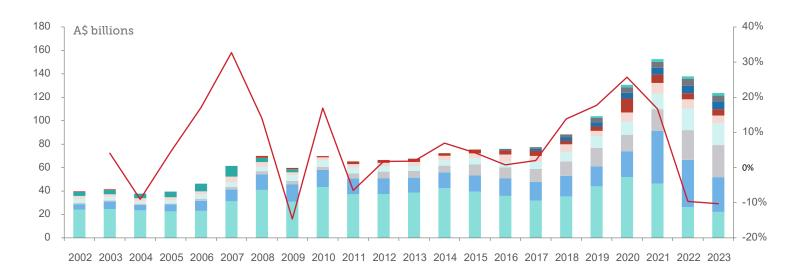


### North American banks: Total resident asset value and growth



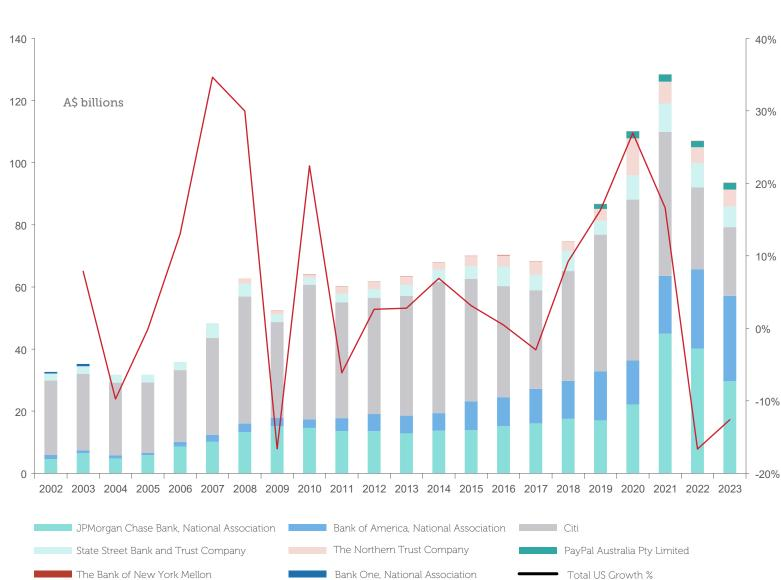


North American banks





### **United States of America**



US banks

Total resident assets held by US banks have declined 27% over the past two years and are now at below 2020 levels. There are seven US banks with Australian resident assets, unchanged since 2019.

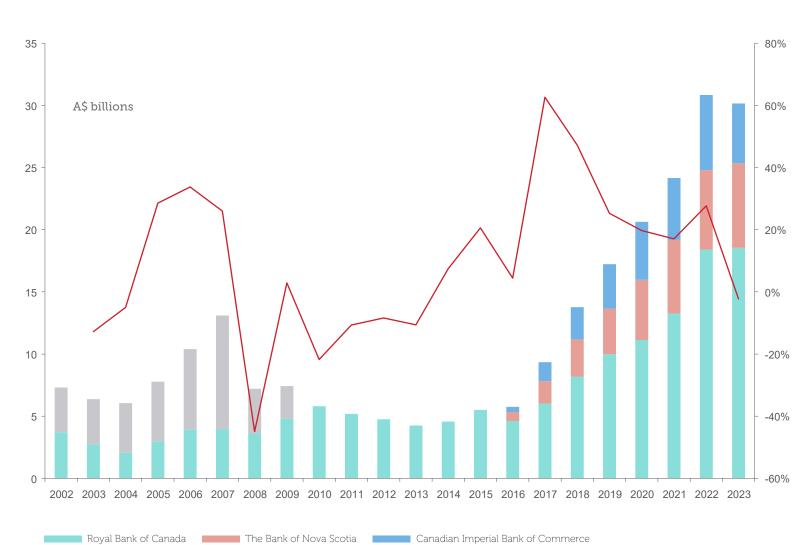
JPMorgan Chase reported the largest decrease, reducing resident assets by 26%, or by a little over A\$10.5bn to just under A\$30bn, while Citi and State Street both reduced resident assets by between 15% and 16%.

The Bank of New York Mellon was the only bank to record double digit asset growth, increasing by 19.1%, while the other US banks all increased assets in single digit percentages.

These large balance sheet shifts have resulted in some rapid shifts in market rankings:

- Citi, which had the largest presence in Australia of North American banks two years ago, is now the third largest.
- Bank of America has become the second largest North American bank in Australia, and with just \$2.2bn separating it from JPMorgan Chase.

### Canada



— Total Canada Growth %

#### Canadian banks



The three Canadian banks operating in Australia also saw their aggregate resident assets go backwards in 2023, primarily due to the 20.6% or A\$1.25bn reduction in assets held by Canadian Imperial Bank of Commerce.

The Bank of Nova Scotia achieved 6% asset growth, while Royal Bank of Canada, which accounts for 61% of Canadian bank assets in Australia, increased assets by less than 1%.

The Toronto-Dominion Bank 🗕

### Contact

#### John Elias

Lead Partner, Foreign Bank Tracker +61 2 9921 4115 john.elias@minterellison.com

#### Amela McPherson

Lead Partner, Foreign Bank Tracker +61 2 9921 4739 amela.mcpherson@minterellison.com

#### Michael Lawson

Financial Services Industry Lead +61 2 9921 4554 michael.lawson@minterellison.com

#### **North America**

_			
1.			
1.		• •	
1.1	• •	• •	
-			
_			

USA Jeremy Blackshaw, Managing Partner Capital Markets and Corporate +61 3 8608 2922

#### Asia



Mainland China Ben Smith, Partner +61 2 9921 4092



Geoff Earl,

+61 3 8608 2531

Partner

South Korea Tom Shon, Partner +61 2 9921 4214



ふな

Brendan Clark,

International

Managing Partner

+61731196455

Canada

Japan Geread Dooley, Partner +61 2 9921 4081



Singapore Jeremy Blackshaw, Managing Partner Capital Markets and Corporate +61 3 8608 2922

Steven Wang, Partner +61 3 8608 2901

#### 40



The information given in this publication is believed to be accurate at the date of publication. This information may have subsequently changed or have been superseded and should not be relied upon to be accurate or suitable after this date. This publication offers a general overview of its subject matter. It does not necessarily address every aspect of its subject and we disclaim all liability to the fullest extent permitted by law. It is not intended to be, and should not be, used to replace specific advice relating to individual situations and we do not offer, and this should not be seen as, legal, accounting or tax advice. If you intend to take any action or make any decision on the basis of the content of this publication you should first seek specific advice from an appropriate professional. Some of the information in this publication may be compiled from third party sources we consider to be reliable, however we do not guarantee and are not responsible for the accuracy of such.

## MinterEllison.

### minterellison.com